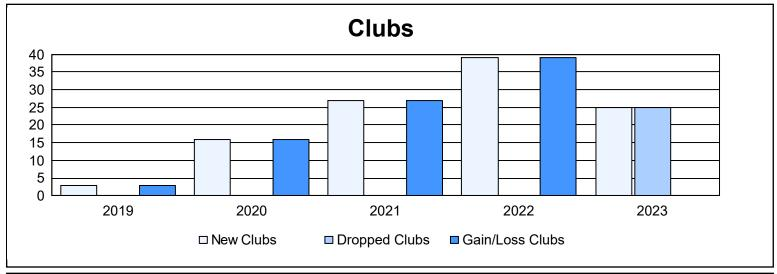
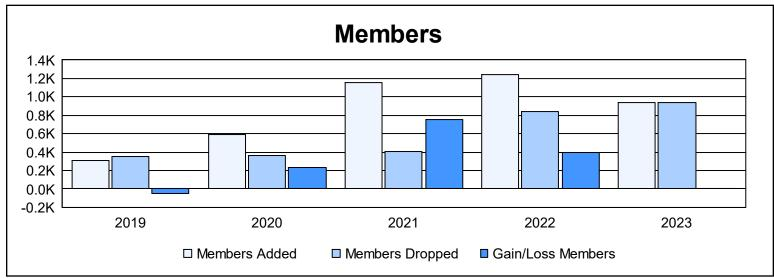
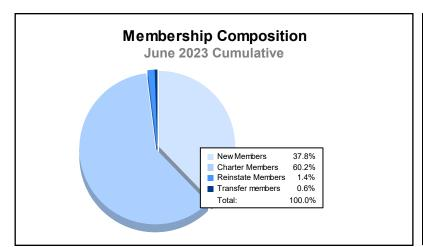
District 325 K

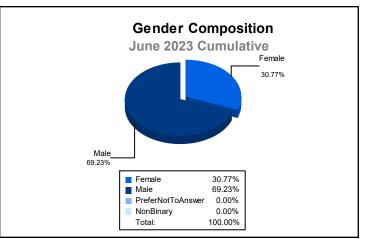
As of June 2023 Cumulative

Year	New Clubs	Dropped Clubs	Gain/ Loss Clubs	New Members	Charter Members	Reinstate Members	Transfer Members	Total Member Added	Total Members Dropped	Gain/ Loss Members
2018-2019	3	0	3	207	97	6	1	311	356	-45
2019-2020	16	0	16	213	365	9	1	588	358	230
2020-2021	27	0	27	498	633	24	5	1,160	408	752
2021-2022	39	0	39	366	859	10	5	1,240	844	396
2022-2023	25	25	0	354	564	13	6	937	933	4
Average	22	5	17	328	504	12	4	847	580	267









MBR0065 Page 2 of 2 9/8/2023 4:14:07PM